SIEMENS

3RV2021-4BA10 **Data sheet**



Circuit breaker size S0 for motor protection, CLASS 10 A-release 13...20 A N-release 260 A screw terminal Standard switching capacity





product brand name	SIRIUS
product designation	Circuit breaker
design of the product	For motor protection
product type designation	3RV2
General technical data	
size of the circuit-breaker	S0
size of contactor can be combined company-specific	S00, S0
product extension auxiliary switch	Yes
power loss [W] for rated value of the current	
 at AC in hot operating state 	10.5 W
 at AC in hot operating state per pole 	3.5 W
insulation voltage with degree of pollution 3 at AC rated value	690 V
surge voltage resistance rated value	6 kV
shock resistance according to IEC 60068-2-27	25g / 11 ms
mechanical service life (operating cycles)	
 of the main contacts typical 	100 000
of auxiliary contacts typical	100 000
electrical endurance (operating cycles) typical	100 000
reference code according to IEC 81346-2	Q
Substance Prohibitance (Date)	10/01/2009
Weight	0.36 kg
Ambient conditions	
installation altitude at height above sea level maximum	2 000 m
ambient temperature	
 during operation 	-20 +60 °C
during storage	-50 +80 °C
during transport	-50 +80 °C
relative humidity during operation	10 95 %
Environmental footprint	
Environmental Product Declaration(EPD)	Yes
global warming potential [CO2 eq] total	75.078 kg
global warming potential [CO2 eq] during manufacturing	2.68 kg
global warming potential [CO2 eq] during sales	0.143 kg
global warming potential [CO2 eq] during operation	72.7 kg
global warming potential [CO2 eq] after end of life	-0.445 kg
Siemens Eco Profile (SEP)	Siemens EcoTech
Main circuit	

number of poles for main current circuit	3
adjustable current response value current of the current-	13 20 A
dependent overload release	<u></u>
type of voltage for main current circuit	AC
operating voltage	
• rated value	20 690 V
 at AC-3 rated value maximum 	690 V
 at AC-3e rated value maximum 	690 V
operating frequency rated value	50 60 Hz
operational current rated value	20 A
operational current	
 at AC-3 at 400 V rated value 	20 A
• at AC-3e at 400 V rated value	20 A
operating power	
• at AC-3	
— at 230 V rated value	5.5 kW
— at 400 V rated value	7.5 kW
— at 500 V rated value	11 kW
— at 690 V rated value	15 kW
• at AC-3e	
— at 230 V rated value	5.5 kW
— at 400 V rated value	7.5 kW
— at 500 V rated value	11 kW
— at 690 V rated value	15 kW
operating frequency	
• at AC-3 maximum	15 1/h
• at AC-3e maximum	15 1/h
Auxiliary circuit	
type of voltage for auxiliary and control circuit	AC/DC
number of NC contacts for auxiliary contacts	0
number of NO contacts for auxiliary contacts	0
number of CO contacts for auxiliary contacts	0
Protective and monitoring functions	
product function	
product function ● ground fault detection	No
•	No Yes
ground fault detection	
ground fault detection phase failure detection	Yes
ground fault detection phase failure detection trip class	Yes CLASS 10
ground fault detection phase failure detection trip class design of the overload release	Yes CLASS 10
ground fault detection phase failure detection trip class design of the overload release maximum short-circuit current breaking capacity (Icu)	Yes CLASS 10 thermal
ground fault detection phase failure detection trip class design of the overload release maximum short-circuit current breaking capacity (Icu) at AC at 240 V rated value	Yes CLASS 10 thermal
ground fault detection phase failure detection trip class design of the overload release maximum short-circuit current breaking capacity (Icu) at AC at 240 V rated value at AC at 400 V rated value	Yes CLASS 10 thermal 100 kA 55 kA
ground fault detection phase failure detection trip class design of the overload release maximum short-circuit current breaking capacity (Icu) at AC at 240 V rated value at AC at 400 V rated value at AC at 500 V rated value	Yes CLASS 10 thermal 100 kA 55 kA 10 kA
ground fault detection phase failure detection trip class design of the overload release maximum short-circuit current breaking capacity (Icu) at AC at 240 V rated value at AC at 400 V rated value at AC at 500 V rated value at AC at 690 V rated value	Yes CLASS 10 thermal 100 kA 55 kA 10 kA
ground fault detection phase failure detection trip class design of the overload release maximum short-circuit current breaking capacity (Icu) at AC at 240 V rated value at AC at 400 V rated value at AC at 500 V rated value at AC at 690 V rated value operating short-circuit current breaking capacity (Ics) at AC	Yes CLASS 10 thermal 100 kA 55 kA 10 kA 4 kA
ground fault detection phase failure detection trip class design of the overload release maximum short-circuit current breaking capacity (Icu) at AC at 240 V rated value at AC at 400 V rated value at AC at 500 V rated value at AC at 690 V rated value operating short-circuit current breaking capacity (Ics) at AC at 240 V rated value	Yes CLASS 10 thermal 100 kA 55 kA 10 kA 4 kA
ground fault detection phase failure detection trip class design of the overload release maximum short-circuit current breaking capacity (Icu) at AC at 240 V rated value at AC at 400 V rated value at AC at 500 V rated value at AC at 690 V rated value operating short-circuit current breaking capacity (Ics) at AC at 240 V rated value at 400 V rated value	Yes CLASS 10 thermal 100 kA 55 kA 10 kA 4 kA
ground fault detection phase failure detection trip class design of the overload release maximum short-circuit current breaking capacity (Icu) at AC at 240 V rated value at AC at 400 V rated value at AC at 500 V rated value at AC at 690 V rated value operating short-circuit current breaking capacity (Ics) at AC at 240 V rated value at 400 V rated value at 400 V rated value at 500 V rated value	Yes CLASS 10 thermal 100 kA 55 kA 10 kA 4 kA 100 kA 25 kA
ground fault detection phase failure detection trip class design of the overload release maximum short-circuit current breaking capacity (Icu) at AC at 240 V rated value at AC at 400 V rated value at AC at 500 V rated value at AC at 690 V rated value operating short-circuit current breaking capacity (Ics) at AC at 240 V rated value at 400 V rated value at 500 V rated value at 690 V rated value response value current of instantaneous short-circuit trip unit	Yes CLASS 10 thermal 100 kA 55 kA 10 kA 4 kA 100 kA 25 kA 2 kA
ground fault detection phase failure detection trip class design of the overload release maximum short-circuit current breaking capacity (Icu) at AC at 240 V rated value at AC at 400 V rated value at AC at 500 V rated value at AC at 690 V rated value operating short-circuit current breaking capacity (Ics) at AC at 240 V rated value at 400 V rated value at 500 V rated value at 690 V rated value response value current of instantaneous short-circuit trip unit	Yes CLASS 10 thermal 100 kA 55 kA 10 kA 4 kA 100 kA 25 kA 2 kA
ground fault detection phase failure detection trip class design of the overload release maximum short-circuit current breaking capacity (Icu) at AC at 240 V rated value at AC at 400 V rated value at AC at 500 V rated value at AC at 690 V rated value operating short-circuit current breaking capacity (Ics) at AC at 240 V rated value at 400 V rated value at 500 V rated value at 690 V rated value response value current of instantaneous short-circuit trip unit	Yes CLASS 10 thermal 100 kA 55 kA 10 kA 4 kA 100 kA 25 kA 2 kA
ground fault detection phase failure detection trip class design of the overload release maximum short-circuit current breaking capacity (Icu) at AC at 240 V rated value at AC at 500 V rated value at AC at 500 V rated value at AC at 690 V rated value operating short-circuit current breaking capacity (Ics) at AC at 240 V rated value at 400 V rated value at 500 V rated value at 690 V rated value response value current of instantaneous short-circuit trip unit UL/CSA ratings full-load current (FLA) for 3-phase AC motor	Yes CLASS 10 thermal 100 kA 55 kA 10 kA 4 kA 100 kA 25 kA 5 kA 2 kA 2 kA
ground fault detection phase failure detection trip class design of the overload release maximum short-circuit current breaking capacity (Icu) at AC at 240 V rated value at AC at 500 V rated value at AC at 500 V rated value at AC at 690 V rated value operating short-circuit current breaking capacity (Ics) at AC at 240 V rated value at 400 V rated value at 500 V rated value at 500 V rated value at 690 V rated value at 690 V rated value response value current of instantaneous short-circuit trip unit UL/CSA ratings full-load current (FLA) for 3-phase AC motor at 480 V rated value	Yes CLASS 10 thermal 100 kA 55 kA 10 kA 4 kA 100 kA 25 kA 5 kA 2 kA 2 kA 260 A
ground fault detection phase failure detection trip class design of the overload release maximum short-circuit current breaking capacity (Icu) at AC at 240 V rated value at AC at 400 V rated value at AC at 500 V rated value at AC at 690 V rated value operating short-circuit current breaking capacity (Ics) at AC at 240 V rated value at 400 V rated value at 500 V rated value at 500 V rated value at 690 V rated value response value current of instantaneous short-circuit trip unit UL/CSA ratings full-load current (FLA) for 3-phase AC motor at 480 V rated value at 600 V rated value at 600 V rated value	Yes CLASS 10 thermal 100 kA 55 kA 10 kA 4 kA 100 kA 25 kA 5 kA 2 kA 2 kA 260 A
ground fault detection phase failure detection trip class design of the overload release maximum short-circuit current breaking capacity (Icu) at AC at 240 V rated value at AC at 400 V rated value at AC at 500 V rated value at AC at 690 V rated value operating short-circuit current breaking capacity (Ics) at AC at 240 V rated value at 400 V rated value at 500 V rated value at 690 V rated value response value current of instantaneous short-circuit trip unit UL/CSA ratings full-load current (FLA) for 3-phase AC motor at 480 V rated value at 600 V rated value yielded mechanical performance [hp]	Yes CLASS 10 thermal 100 kA 55 kA 10 kA 4 kA 100 kA 25 kA 5 kA 2 kA 2 kA 260 A
ground fault detection phase failure detection trip class design of the overload release maximum short-circuit current breaking capacity (Icu) at AC at 240 V rated value at AC at 500 V rated value at AC at 500 V rated value at AC at 690 V rated value operating short-circuit current breaking capacity (Ics) at AC at 240 V rated value at 400 V rated value at 500 V rated value at 500 V rated value at 690 V rated value response value current of instantaneous short-circuit trip unit UL/CSA ratings full-load current (FLA) for 3-phase AC motor at 480 V rated value at 600 V rated value for single-phase AC motor	Yes CLASS 10 thermal 100 kA 55 kA 10 kA 4 kA 100 kA 25 kA 5 kA 2 kA 2 kA 2 60 A
ground fault detection phase failure detection trip class design of the overload release maximum short-circuit current breaking capacity (Icu) at AC at 240 V rated value at AC at 500 V rated value at AC at 500 V rated value at AC at 690 V rated value operating short-circuit current breaking capacity (Ics) at AC at 240 V rated value at 400 V rated value at 500 V rated value at 690 V rated value response value current of instantaneous short-circuit trip unit UL/CSA ratings full-load current (FLA) for 3-phase AC motor at 480 V rated value at 600 V rated value yielded mechanical performance [hp] for single-phase AC motor — at 110/120 V rated value	Yes CLASS 10 thermal 100 kA 55 kA 10 kA 4 kA 100 kA 25 kA 5 kA 2 kA 2 kA 2 60 A
ground fault detection phase failure detection trip class design of the overload release maximum short-circuit current breaking capacity (Icu) at AC at 240 V rated value at AC at 500 V rated value at AC at 500 V rated value at AC at 690 V rated value operating short-circuit current breaking capacity (Ics) at AC at 240 V rated value at 500 V rated value at 500 V rated value at 690 V rated value response value current of instantaneous short-circuit trip unit UL/CSA ratings full-load current (FLA) for 3-phase AC motor at 480 V rated value at 600 V rated value for single-phase AC motor at 110/120 V rated value at 230 V rated value at 230 V rated value	Yes CLASS 10 thermal 100 kA 55 kA 10 kA 4 kA 100 kA 25 kA 5 kA 2 kA 2 kA 2 60 A
ground fault detection phase failure detection trip class design of the overload release maximum short-circuit current breaking capacity (Icu) at AC at 240 V rated value at AC at 400 V rated value at AC at 500 V rated value at AC at 690 V rated value at AC at 690 V rated value operating short-circuit current breaking capacity (Ics) at AC at 240 V rated value at 400 V rated value at 500 V rated value at 690 V rated value response value current of instantaneous short-circuit trip unit UL/CSA ratings full-load current (FLA) for 3-phase AC motor at 480 V rated value for 3-phase AC motor at 110/120 V rated value at 230 V rated value for 3-phase AC motor at 230 V rated value for 3-phase AC motor	Yes CLASS 10 thermal 100 kA 55 kA 10 kA 4 kA 100 kA 25 kA 5 kA 2 kA 2 60 A 20 A 20 A 1.5 hp 3 hp

Short-circuit protection		
product function short circuit protection	Yes	
design of the short-circuit trip	magnetic	
design of the fuse link for IT network for short-circuit protection of the main circuit		
• at 400 V	gL/gG 63 A	
● at 500 V	gL/gG 50 A	
• at 690 V	gL/gG 50 A	
Installation/ mounting/ dimensions		
mounting position	any	
fastening method	screw and snap-on mounting onto 35 mm DIN rail according to DIN EN 60715	
height	97 mm	
width	45 mm	
depth	97 mm	
required spacing		
with side-by-side mounting at the side	0 mm	
 for grounded parts at 400 V 		
— downwards	30 mm	
— upwards	30 mm	
— at the side	9 mm	
for live parts at 400 V		
— downwards	30 mm	
— upwards	30 mm	
— at the side	9 mm	
 for grounded parts at 500 V 		
— downwards	30 mm	
— upwards	30 mm	
— at the side	9 mm	
• for live parts at 500 V		
— downwards	30 mm	
— upwards	30 mm	
— at the side	9 mm	
for grounded parts at 690 V		
— downwards	50 mm	
— upwards	50 mm	
— backwards	0 mm	
— at the side	30 mm	
— forwards	0 mm	
for live parts at 690 V— downwards	50 mm	
— upwards	50 mm	
— upwarus — backwards	0 mm	
— at the side	30 mm	
— forwards	0 mm	
Connections/ Terminals		
type of electrical connection		
for main current circuit	screw-type terminals	
arrangement of electrical connectors for main current circuit	Top and bottom	
type of connectable conductor cross-sections		
• for main contacts		
— solid or stranded	2x (1 2.5 mm²), 2x (2.5 10 mm²)	
 finely stranded with core end processing 	2x (1 2.5 mm²), 2x (2.5 6 mm²), 1x 10 mm²	
for AWG cables for main contacts	2x (16 12), 2x (14 8)	
tightening torque		
for main contacts with screw-type terminals	2 2.5 N·m	
design of screwdriver shaft	Diameter 5 to 6 mm	
size of the screwdriver tip	Pozidriv size 2	
design of the thread of the connection screw		
for main contacts	M4	
Safety related data		

product function suitable for safety function	Yes
suitability for use	
 safety-related switching on 	No
 safety-related switching OFF 	Yes
service life maximum	10 a
test wear-related service life necessary	Yes
proportion of dangerous failures	
 with low demand rate according to SN 31920 	40 %
 with high demand rate according to SN 31920 	50 %
B10 value with high demand rate according to SN 31920	5 000
failure rate [FIT] with low demand rate according to SN 31920	50 FIT
ISO 13849	
device type according to ISO 13849-1	3
overdimensioning according to ISO 13849-2 necessary	Yes
IEC 61508	
safety device type according to IEC 61508-2	Type A
T1 value	
 for proof test interval or service life according to IEC 61508 	10 a
Electrical Safety	
protection class IP on the front according to IEC 60529	IP20
touch protection on the front according to IEC 60529	finger-safe, for vertical contact from the front
Display	
display version for switching status	Handle
Approvals Certificates	
General Product Approval	









<u>KC</u>



General Product Approval

For use in hazardous locations

Test Certificates

Maritime application

BIS CRS





Type Test Certificates/Test Report

Special Test Certificate



Maritime application











Miscellaneous

other

other Railway

Confirmation



Special Test Certificate

Confirmation



Environment





Environment

Environmental Confirmations

Further information

Information on the packaging

https://support.industry.siemens.com/cs/ww/en/view/109813875

Information- and Downloadcenter (Catalogs, Brochures,...)

https://www.siemens.com/ic10

Industry Mall (Online ordering system)

https://mall.industry.siemens.com/mall/en/en/Catalog/product?mlfb=3RV2021-4BA10

Cax online generator

http://support.automation.siemens.com/WW/CAXorder/default.aspx?lang=en&mlfb=3RV2021-4BA10

Service&Support (Manuals, Certificates, Characteristics, FAQs,...)

https://support.industry.siemens.com/cs/ww/en/ps/3RV2021-4BA10

Image database (product images, 2D dimension drawings, 3D models, device circuit diagrams, EPLAN macros, ...)

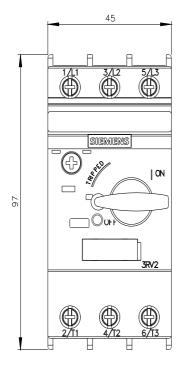
 $\underline{\text{http://www.automation.siemens.com/bilddb/cax_de.aspx?mlfb=3RV2021-4BA10\&lang=ender.siemens.com/bilddb/cax_de.aspx?mlfb=3RV2021-4BA10\&lang=ender.siemens.com/bilddb/cax_de.aspx?mlfb=3RV2021-4BA10\&lang=ender.siemens.com/bilddb/cax_de.aspx?mlfb=3RV2021-4BA10\&lang=ender.siemens.com/bilddb/cax_de.aspx?mlfb=3RV2021-4BA10\&lang=ender.siemens.com/bilddb/cax_de.aspx?mlfb=3RV2021-4BA10\&lang=ender.siemens.com/bilddb/cax_de.aspx?mlfb=3RV2021-4BA10\&lang=ender.siemens.com/bilddb/cax_de.aspx?mlfb=3RV2021-4BA10\&lang=ender.siemens.com/bilddb/cax_de.aspx?mlfb=3RV2021-4BA10\&lang=ender.siemens.com/bilddb/cax_de.aspx?mlfb=3RV2021-4BA10\&lang=ender.siemens.com/bilddb/cax_de.aspx?mlfb=3RV2021-4BA10\&lang=ender.siemens.com/bilddb/cax_de.aspx.siemens.com/bi$

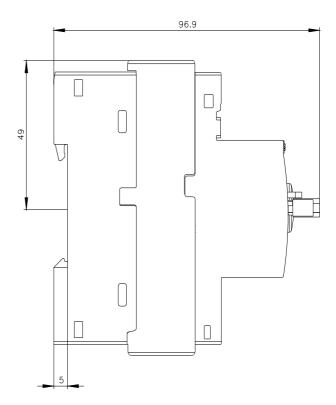
Characteristic: Tripping characteristics, I2t, Let-through current

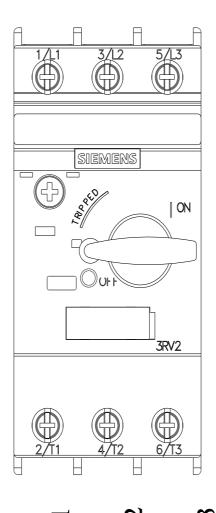
https://support.industry.siemens.com/cs/ww/en/ps/3RV2021-4BA10/char

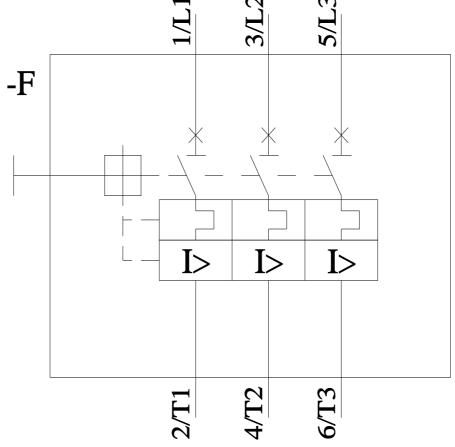
Further characteristics (e.g. electrical endurance, switching frequency)

http://www.automation.siemens.com/bilddb/index.aspx?view=Search&mlfb=3RV2021-4BA10&objecttype=14&gridview=view1









last modified: 5/16/2025 🖸